Permeate: An In-demand Ingredient





New Product Introduction Snapshot | 2021

More than a trend, permeate is a permanent fixture in the ingredient world!



Over the past decade, the number of tracked new product introductions using permeate has soared globally. It's no surprise, given this ingredient's multifaceted benefits, including: flavor enhancement, sodium reduction, nourishing minerals, browning and cost savings. **752**



In 2021, a record-breaking **752** products launched

Compound annual growth rate (CAGR) of 17.6% between 2016-2021

The number of tracked new products with permeate doubled from 2017 to 2021

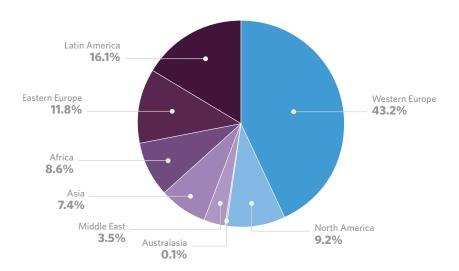
35.0% increase from 2020 to 2021



Permeate use is expanding and diversifying globally.



North America and Western Europe accounted for 52% of all permeate product launches, with the rest of the world making up the other 48%.



In 2021, Southeast Asia accounted for 43% of the launches in Asia.

What are the top markets for permeate?



The top five markets accounted for 43% of tracked 2021 launch activity.



12.0% ■ 89 products



#2 USA

9.2% • 68 products



#3 BRAZIL 8.5% • 63 products



#4 FRANCE 7.4% • 56 products



#5 SOUTH AFRICA

5.9% • 44 products

The remaining markets in the top 10 were all in Europe: Belgium, Ireland, Netherlands, Spain and Bulgaria.

How is permeate being used?



In total, the top five categories account for 69% of tracked new permeate food and beverage product launches.

TOP 5 USES IN 2021 Confectionery Snacks Dairy 27.4% 17.8% 9.3% 8.0% 6.6% CAGR: 41.0%* CAGR: 15.9%* CAGR: 44.8%* CAGR: 6.9%* CAGR: 8.7% * CAGR from 2016-2021

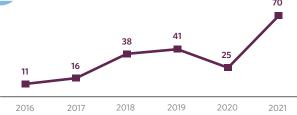
Other key categories include:

- Ready meals and side dishes: 4.0%
- Desserts and ice cream: 3.9%
- Sports nutrition: 2.7%
- Soft drinks: 1.3%



2018





Drink up! Take a deeper dive into permeate beverages.





2019

BEVERAGES INCLUDE



Hot Beverages

2017

2016











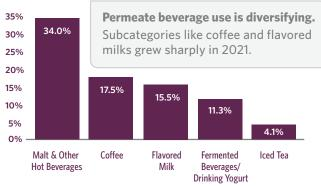
2020



2021

Iced Tea **Drinking Yogurt**

% OF 2021 NEW BEVERAGE LAUNCHES WITH PERMEATE

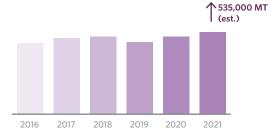


Opportunity awaits: U.S. permeate production is climbing.



The USA is the world's largest producer of whey permeate, producing an estimated 535,000 MT in 2021. With an ample and growing supply, we're here to help you incorporate this versatile, cost-saving, flavor-enhancing dairy co-product into your formulations.

Let's innovate together!



Data Sources: Innova Market Insights, Innova Database; industry sources (for U.S. whey permeate production data). Permeate includes whey permeate, milk permeate and dairy product solids



Looking for more information on this research or more insights and resources about U.S. dairy ingredients? Please visit our website or contact USDEC Southeast Asia at info@usdecsg.org.









